

# MALIBU LUXURY SLIDING & SWINGING PATIO DOORS

# DESIGNED FOR BEAUTY AND BUILT TO LAST



Anlin Malibu doors are designed as the perfect companion to Anlin's Del Mar, Catalina, Panoramic and Coronado replacement window series. They offer the same beauty, energy saving technology and quality. And they're backed by the same warranty – the most inclusive in the industry.



### **Energy Saving Technology**

Anlin Malibu doors are designed and built for optimum performance using the latest energy saving technology, providing maximum savings in any climate.

### **Exceptional Styling and Quality**

From frame styles, to exterior solar reflective colors, to grid styles and patterns, Anlin Malibu doors offer all the design options that allow you to match windows from Anlin's Del Mar, Catalina, Panoramic and Coronado series.

### **Available in Two Styles**

Anlin Malibu doors are available as sliding patio doors in heights from 6' to 8' and as swinging French doors in heights from 6' to 8'.



Sliding Patio Door (4 1/2" rails shown)



Anlin MALIBU

**Swinging French Door** 

### An Emphasis on Security

All Anlin Malibu doors were designed with security in mind and passed the forced entry resistance tests.

Both door styles, sliding and swinging, have metal reinforced door panels with locking mechanisms securely fastened through the vinyl into metal reinforcement within the panel.

### **A Superior Warranty**

The superior design, materials and craftsmanship of Anlin Malibu doors allow Anlin to offer the most inclusive lifetime warranty in the industry. Should your doors ever require warranty repairs, Anlin will make them, free of charge, for as long as you live in the home. And this lifetime commitment extends to some items limited or not covered by other manufacturers, such as **screens**, **exterior vinyl coatings and even freight costs and labor**. Anlin's lifetime warranty coverage is also transferable to one subsequent homeowner should you sell your home. That's two lifetimes of truly worry-free doors. With Anlin, it's all covered:


Parts
Vinyl
Insulated
Glass Unit

**All Hardware** (such as locks and latches)

Accidental Glass Breakage Exterior Vinyl Coatings

Screens

Labor Freight



### A Select Dealer Network


To ensure your satisfaction, Anlin Malibu doors are only sold and installed by a limited number of authorized dealers who have been trained and certified by Anlin.

# ANLIN MALIBU SLIDING PATIO

Anlin Malibu sliding patio doors are more than beautiful. They're also built to last and operate smoothly for a lifetime. And that's important, because sliding patio doors tend to get a lot of use.



Two heavy-duty hooks move outward to engage the keeper, which securely locks the door at the jamb.



Door rollers glide over a durable, one-piece stainless steel track for effortless operation for a lifetime.




Anlin's proprietary QuadraGlide rollers are made with sealed, precision bearings. The stainless steel option is shown below.



Optional 3/8" stainless steel dead bolt provides added security on Malibu sliding patio doors.





Anlin's Aluma-Force<sup>™</sup> screen door frame is streamlined and made to last, with thick walls of high-test aluminum and metal reinforced corners. Screen doors are built with flush-mounted handles and heavyduty, self-latching hardware.

### Standard Style 2 1/2" Rails




French Style 4 1/2" Rails



### **Available in a Range of Configurations**

(As viewed from the outside.)



XO Sliding / Fixed





XOO Sliding / Fixed / Fixed





Fixed / Sliding / Fixed



OOX Fixed / Fixed / Sliding



Fixed / Sliding / Sliding / Fixed



# ANLIN'S FREEDOM: IN-GLASS PET DOORS

Sliding patio and swinging French doors can be made with an optional pet door built right into the glass. Available in four sizes, Anlin's Freedom pet doors feature a heavy-duty frame and a durable flap with a magnetic seal and a weather-strip to keep the elements out. The pet door can be placed in any lower corner of your Anlin Malibu sliding or swinging French door, including both moveable and stationary panels.





You'll Love What a Freedom Pet Door Will do for You and Your Pets!

- ➤ Your pets can come and go to protect your home, your family and themselves.
- ➤ You don't have to play doorman every time your pets want in or out.
- ▶ Pets that can get out to relieve themselves leave fewer messes on your floors.
- ► Pets that can get out to exercise tend to be healthier and happier.
- ➤ Your pets won't ruin your doors clawing to come in or go out.

With the slim design of Freedom , the sliding door can be opened fully even when the pet door's closure panel is inserted and latched.

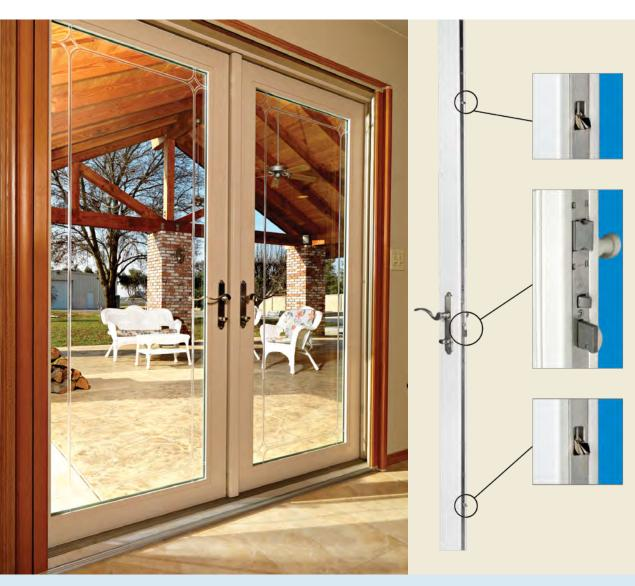


### **Pet Door Size Chart**

Pe	et Door Size	Pet Weight	Opening Width	Opening Height	Sample Breed
	Small	up to 15 lbs	5 1/4"	8 1/8"	Cats, Chihuahuas, Pomeranians, Papillons, Yorkies, Maltese, and Japanese Chins
	Medium	up to 40 lbs	8 1/4"	12 1/4"	Poodles, Corgis, Dachshunds, Beagles, Pekingese, Shelties, Schnauzers, Cocker Spaniels, and most Terriers
	Large	up to 100 lbs	10 1/4"	16 1/4"	Labradors, German Shepherds, Golden Retrievers, Boxers, Collies, Setters, Bulldogs, Pointers, and Dobermans
	X-Large	up to 200 lbs	13 3/4"	23 3/4"	Great Danes, St. Bernards, Rottweilers, Old English Sheepdogs, Newfoundlands, Irish Wolfhounds, and Great Pyrenees

# ANLIN MALIBU SWINGING FRENCH

Many homeowners prefer the sophisticated look of Anlin Malibu swinging French doors. Swinging doors can be made to open either inward or outward, and they may be paired with other fixed and swinging door panels. Design your swinging French doors how you like, and create a stunning connection between the inside of your home and the outside.



### **High Security** Three-Point **Locking System**

The keyed lock activates three solid metal posts, one each at the top, middle and bottom of door, while a dead bolt adds yet another level of security.

### Available in a Range of Configurations

All swing doors can be in-swing or out-swing as an option. Sidelights can be operable, opening inward, and with screens on the outside.

















Sidelight / Swing / Swing / Sidelight

# Anlin MALIB

# ANLIN MALIBU SLIDING PATIO DOORS AND SWINGING FRENCH DOORS


### Frame Options



### Sliding Patio Door Handle Options



### **Swinging French Door Handle Options**



### **Exterior Color Options**

Love the look of your home right down to the color of your door frames. With Anlin, you've got a lot of choices!







White (Standard)

Exterior and Interior

Tan (Standard)

Exterior and Interior


Adobe (Optional) Exterior and Interior



Exterior colors that bring out the designer in you.



Colors shown are printed representations of ThermaCoat<sup>TM</sup> Solar Reflective Colors for comparison purposes only. For actual color, view ThermaCoat<sup>TM</sup> vinyl samples (provided by dealer) in natural daylight.




# Grid Styles and Patterns

Desert Tan

Grids allow you to create just the right architectural look that you want for your home.

► Grid Styles

Sandstone



Divine Wine




Forest Green



Patterns
(optional)








đ

Queen Anne

Diamond cut decorative beveled glass, available in a variety of styles and patterns.



# SAVING ENERGY







Anlin Malibu doors are built with the same stateof-the-art, energy saving technology options as Anlin's luxury and premium series windows. They include Anlin's Next Generation high performance glazing system.

For extreme heat or sun exposure, such as the Arizona desert or any elevation exposed to the scorching sun, SunShield Extreme (solar reflective tinted blue/gray coating) offers the best protection.

As an example, the table at right shows key energy ratings of the National Fenestration Rating Council for a Malibu sliding patio door with a standard sash. (For both U-Factor and Solar Heat Gain Coefficient, the smaller the number, the more energy efficient the door.)

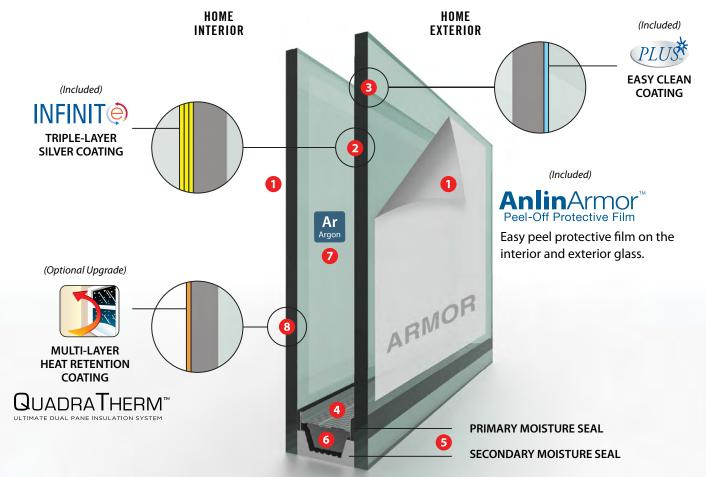
### **Malibu Sliding Patio Door** with Standard 2 1/2" Rails

Door & Insulated Glass System	Total Unit U-Factor	Solar Heat Gain Coefficient (SHGC)
Next Gen  INFINIT  PLUS  with Argon Gas	0.28	0.21
Next Gen QUADRATHERM™ with Argon Gas	0.24	0.21
Next Gen SunShield EXTREME with Argon Gas	0.29	0.14

All Anlin Malibu door insulated glass systems have been tested to block the transmittance of ultraviolet (UV) light by 95%. You will find the U-Factor, SHGC and UV numbers for all Anlin Malibu door styles at anlin.com.

### Malibu Doors Include Anlin's **Next Generation Glazing System**






- AnlinArmor<sup>™</sup> From manufacturing and delivery, to jobsite through installation, Homeowners are guaranteed to receive their new Malibu doors in pristine condition.
- **INFINIT-E** <sup>™</sup> **Triple-Layer Silver Coating** Reflects and substantially reduces the amount of solar heat entering the home, from a hot summer sun.
- PLUS <sup>™</sup> Easy Clean Coating A permanent exterior coating that harnesses the sun's UV rays to break down dirt, keeping your doors cleaner longer.
- Platinum Elite™, Next Generation Spacer Known as Aviation alloy, Platinum Elite's patented 2-piece, laser welded corrugated design, is the most advanced, thermally efficient, commercial rated warm edge spacer in the industry.
- True Dual Seal An engineered thermoplastic moisture vapor barrier (black), fused with a commercial rated 2-part structural silicone (gray), assures lifetime durability.
- **Moisture Stop** Advanced Silica drying agent continuously extracts any moisture vapor from within the unit.
- Argon Gas An invisible layer of insulation slows the transfer of heat through the Insulated glass, increasing thermal efficiency up to 15%. (Optional in Infinit-e Plus, Included in QuadraTherm)
- QuadraTherm <sup>™</sup> Multi-layer heat retention coating helps keep more warmth inside your home on cold days and nights. (Optional Upgrade)











5-Star Service



We've always believed that how we stand behind our products is every bit as important as how we build them. Should your Anlin windows or patio doors ever need service, Anlin has its own team of highly trained technicians and a fleet of service vehicles to ensure a great experience. From the first phone call to the completed repair, you'll appreciate Anlin's commitment to your satisfaction.



### Recognized for Manufacturing Excellence

Since Anlin Windows & Doors was founded in 1990, we've continually invested in leading edge product design, technology and manufacturing practices. As a result, we've been recognized as a Top 100 U.S. Manufacturer by Window & Door Magazine and have been selected as the Industrial Business of the Year by the U.S. House of Representatives and Small Business of the Year by Congress and the California State Legislature.



# 66 From the way we build your windows and patio doors to the way we stand behind them – we look forward to creating an exceptional experience. > 9

We encourage you to visit online review and opinion sites, such as YELP and others, to learn why so many homeowners give Anlin a 5-Star rating for our products and service.

All Anlin windows and doors are AAMA and NFRC certified, and ENERGY STAR qualified.





## MALIBU DOORS AT A GLANCE

- Superior quality and craftsmanship
- ► An emphasis on security
- ► The industry's most inclusive warranty
- Exceptional U-Factor and SHGC ratings



